

LegalMetric Nationwide Summary Report Metrics in Patent Cases

January 1991-January 2013

This report contains confidential and proprietary information of LegalMetric, Inc. Use of this information by anyone other than the purchaser or, if the purchaser is a law firm, the purchaser's client, or disclosure of this information to persons other than the purchaser or, if the purchaser is a law firm, the purchaser's client, without the consent of LegalMetric, Inc. is prohibited.

The information contained in this report is obtained from the official docket records of the federal courts. No attempt has been made to correct that data. For example, cases may be misclassified in the official docket records. In addition, cases are classified only by the primary cause of action. Cases having multiple causes of action are analyzed only under the primary cause of action identitied on the official court docket.

LegalMetric, Inc. is not a law firm, does not provide legal advice, and is not engaged in the practice of law. No attorney-client relationship exists between LegalMetric, Inc. and any user of its products. LegalMetric provides statistical and analytical information to anyone who desires to purchase that information. Any purchaser of LegalMetric products who wants legal advice should hire an attorney.

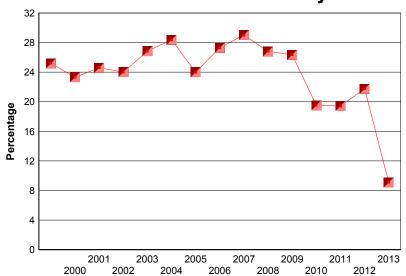
The number of cases, judgments, contested judgments, and trials nationwide are shown below.

	Number
Total Cases	50581
Open Cases	11145
Closed Cases	39437
Judgments	7746
Contested Judgmts.	3862
Trials	1108
Bench	383
Jury	725

The overall win rate, contested win rate, and trial win rate for the patentee are shown below. Note that contested win rate does not include consent and default judgments.

	Pltf. Win Rate
Overall	60.9
Contested	24.7
Trial	60.2
Bench	47.7
Jury	66.8

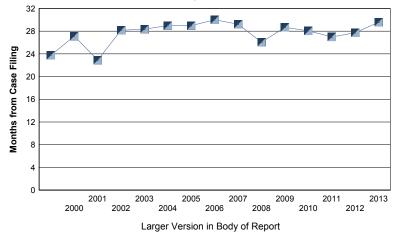
Patentee Contested Win Rate by Year



The average times to termination for all cases, for all cases terminated by judgment, for all contested judgments, and for all cases terminated by trials are shown below.

	Months
All Cases	13.1
Judgments	20.2
Contested	26.9
Trial	36.4
Bench	38.9
Jury	35.0

Average Time to Termination by Contested Judgment



The average and median award amounts nationwide are:

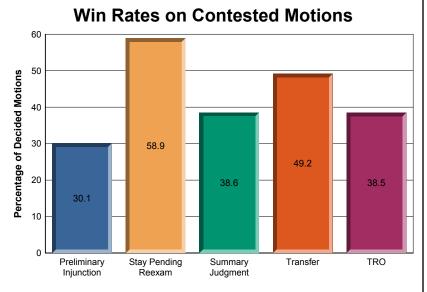
Average: \$12,211,970 Median: \$312,081

Appeals:	Number of Appeals Cor	nplete Affirmance Rate
Total	3,405	59.0

Motions:

The win rates on various motions nationwide, along with the number of decisions are shown below.

	Win Rate
Preliminary Injunction	30.1
Stay Pending Reexam	58.9
Summary Judgment	38.6
Transfer	49.2
TRO	38.5



	Number of Decisions
Preliminary Injunction	1481
Stay Pending Reexam	1366
Summary Judgment	13208
Transfer	3380
TRO	516

